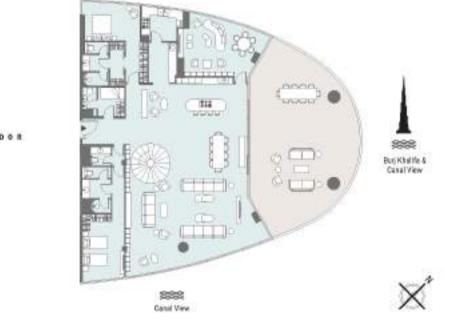




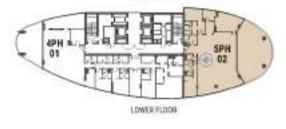
PH

5 BEDROOM DUPLEX Unit 3102 and 3302 Tower | PENTHOUSE | 1000 **Ganal View** HALL TYNA ... 14.1 10 UPPER FLOOR Ĺ 1000 Burj Khelita & Carol Vele đ 1111 0 1000 **Ganal View**



APH L S SALE SPH SALE

LOWER FLOOR



Total Area	561.74 m ³	6,047 ft ²
Balcony Area	110.18 m ¹	1186 ft ²
Apartment Area	451.56 m ²	4,861 ft*

. Or average are provided by our consultants. All dimensions, features and anomises are approximate all time of printing. Actual alone may navy from statistic area. Drawings not to acale E & DE. The developer reserves the right to make revisions to the floor plane and any features, materials and drawnolone mentioned without further notice.





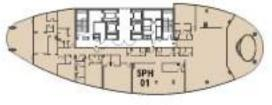
PH

5 BEDROOM FULL FLOOR Tower | PENTHOUSE | Unit 3501









Total Area	896.42 m ²	9,649 ft ²
Balcony Area	168.25 m ¹	1,811 ft²
Apartment Area	728.17 m ²	7,838 ft ²

Drawings are provided by our consultants. All desensions, features and anominies are approximate at time of printing. Actual size may navy how statist area. Drawings not to acale E & GE. The developer reserves the right to make revisions to the floor plane and any features, materials and drawnolons mentioned without further notice.